

Equity Quarterly Review

September 30, 2021



Audit and 3 Year Trend Report

Programs of Advanced Academics Evaluated

Pre Advanced Placement

Advanced Placement

ONRamps

ACT/SAT

Dual Credit



Other Programs Evaluated

Gifted and Talented

Career and Technology

In School Suspension

Out of School Suspension

Overarching Statements

- 1. Overrepresentation of AA students in disciplinary situations
- 2. Underrepresentation of AA and Economically Disadvantaged students in advanced academic programs.

Calculation of Data

		2019-2020				
	Sub Pop	%	GATE	%	Disparity	Dis/#Stds
Male	8,246	51.6%	653	50.9%	-0.74%	-10
Female	7,750	48.4%	631	49.1%	0.74%	10
Hisp	5,347	33.4%	477	37.1%	3.75%	48
AMIN	36	0.2%	3	0.2%	0.00%	0
Asian	688	4.3%	148	11.5%	7.23%	93
AA	7,214	45.1%	344	26.8%	-18.31%	-235
Nat AM	25	0.2%	2	0.2%	-0.02%	0
White	2,037	12.7%	287	22.4%	9.65%	124
2 or More	646	4.0%	15	1.2%	-2.87%	-37
ECO	11,428	66.6%	727	56.6%	-9.98%	-128
# Student	15,996					
# GT	1284					
%GT	8.0%					

DISTRICT YEARLY GOALS



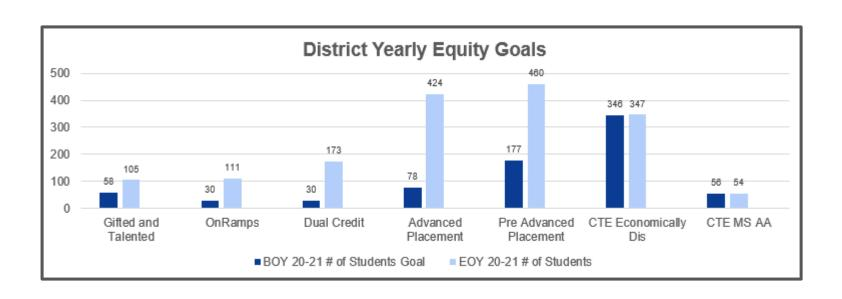
Gifted and Talented

back to top

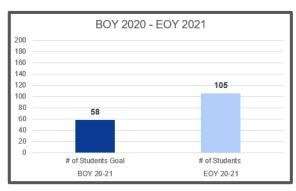
By the end of the 2020-21 academic year:

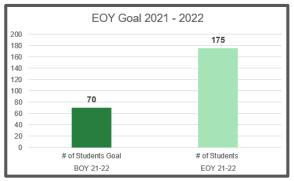
AA and Eco will increase + 5-6 percentage points (58 students= 1/4 of total 175) of those identified for GT services.

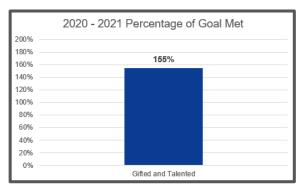
Action Item 1	1/6 Weeks	2/6 Weeks	3/6 Weeks	4/6 Weeks	5/6 Weeks	6/6 Weeks
	Sept 8-Oct 16	Oct 19-Dec 4	Dec 7- Jan 22	Jan 25 - Mar 5	Mar 8- Apr 30	May 3 - Jun 11
How will the review of Talent Pool students' scores impact closing the disparity gap of AA and eco dis?	Talent pool students - local norm of 117 on one qualifying assessment - identify as GT - code in Skyward committee	Pull-out services begin for newly identified students from the Talent Pool (94 - ECO; 44 AA)	Progress monitor who? GT to CPR's, 3 year trend of STAAR to GT indicator	Progress monitor GT talent pool to monitor classroom assessments and performance (94 - ECO; 44 AA)	Progress monitor GT talent pool to monitor classroom assessments and performance	Progress monitor GT talent pool to monitor classroom assessments and performance
Action Item 2	1/6 Weeks	2/6 Weeks	3/6 Weeks	4/6 Weeks	5/6 Weeks	6/6 Weeks
	Sept 8-Oct 16	Oct 19-Dec 4	Dec 7- Jan 22	Jan 25 - Mar 5	Mar 8- Apr 30	May 3 - Jun 11
How will creating campus/sub pop norms positively impact Fall 2020 GT identification for targeted groups?	Nominate and identify targeted group for GT placement. (95 AA/ECO students)	Complete identification of 3rd and 5th graders for GT services - services begin immediately (169)	Progress monitor classroom performance and district assessments of the targeted group. Appropriate intervention as needed.	Progress monitor classroom performance and district assessments of the targeted group. Appropriate intervention as needed. Review the last two years testing and qualify those	Progress monitor classroom performance and district assessments of the targeted group. Appropriate intervention as needed.	Progress monitor classroom performance and district assessments of the targeted group. Appropriate intervention as needed.

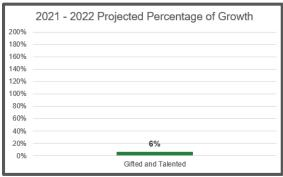


Gifted and Talented Equity Goal Update









Yearly Goal: AA and Eco will increase + 5-6 percentage points (58 students= 1/3 of total 175) of those identified for GT services.

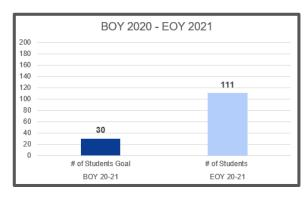
Established 20-21 GT goal was surpassed by 47 students. The 21-22 GT goal is to increase by 19% or 70 students

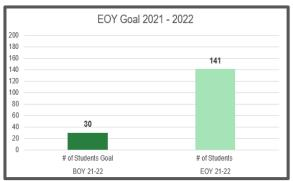
ACT/SAT Equity Goal Update

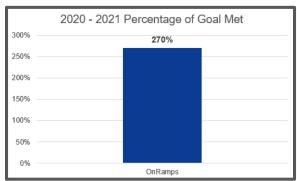
African American and Economically Disadvantaged students (140) will participate in SAT/ACT Boot Camp.

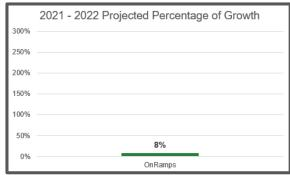
Test	18-19	19-20	20-21	Growth +/-
SAT	899	866	898	+3.7%
ACT	14.8	14.7	16.1	+9.5%

OnRamps Equity Goal Update





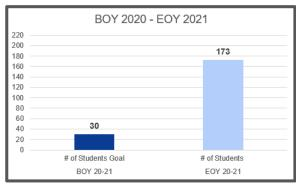


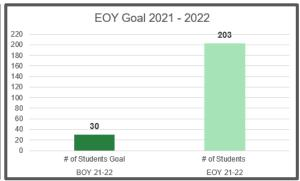


Yearly Goal: African American Enrollment will increase + 8% (30 students) in participation in OnRamps enrollment by the end of the 2020-21 academic year.

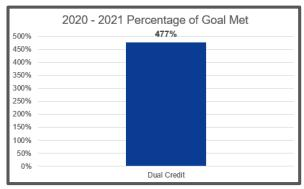
Established 20-21 goal was surpassed by 81 students. The 21-22 goal is to maintain the growth using advising and recruitment.

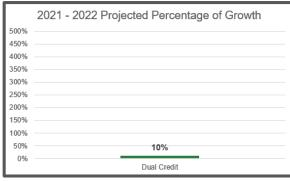
Dual Credit Equity Goal Update





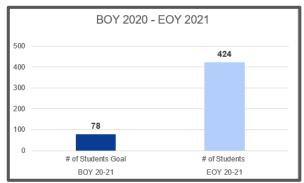


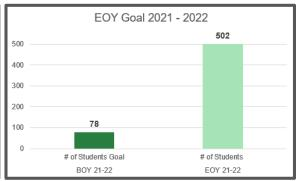


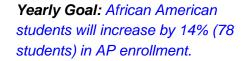


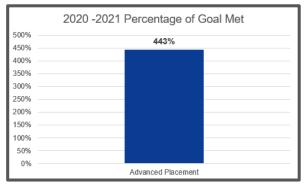
Established 20-21 goal was surpassed by 143 students. The 21-22 goal is to maintain growth using advising, recruitment, and extended opportunities for TSIA testing.

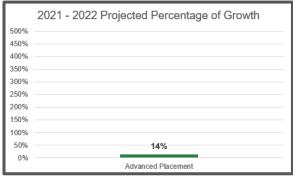
Advanced Placement Equity Goal Update











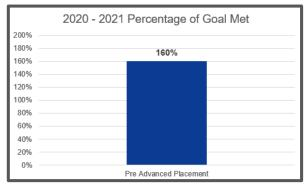
Established goal for 20-21 was surpassed by 346 students. The 21-22 goal is to increase by 35 students which is a 24% increase. Support through advising and recruitment.

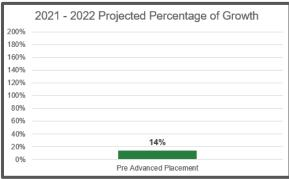
Pre Advanced Placement Equity Goal Update





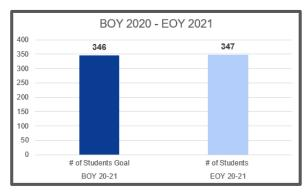


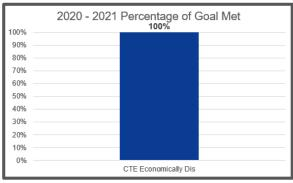




Established goal was surpassed by 283 students. Goal for 21-22 is to add 177 AA students through recruitment and advising.

CTE Economically Dis Equity Goal Update



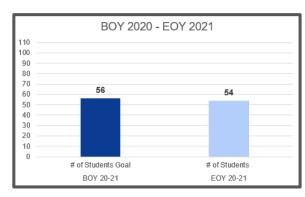


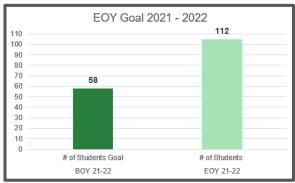
Yearly Goal: By the end of the 2020-2021 school year, the district will increase participation of Economically Disadvantaged students in CTE courses by 6% (1/3 of 18%) or 346 students

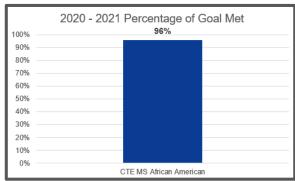
Goal in 2020-21 was 346 students and increase was 347 students. Goal for 2021-22 is to increase by 346 students.

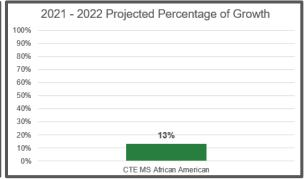
Action Plans – intentional advisement of Econ Dis students and marketing by programs of study

CTE MS AA Equity Goal Update









Yearly Goal 2: The district will increase future participation of African American middle school students in CTE courses by 12.3% (170 students)

Goal in 2020-21 to increase by 56 students. The increase was 54 students. Year 2 goal is to increase by 58 students.

Action Plans – intentional advisement of Econ Dis students and marketing by programs of study

Strengthening the Work of Equity in CISD









CROWLEY INDEPENDENT SCHOOL DISTRICT

EQUITY HOME



Equity Quarterly Review

September 30, 2021

